

AIM+ 9.2

Release Notes April 8, 2022

Table of Contents

AIM+ 9.2 Release Notes	
What is PAPI?	
Admin Tool	2
Custom Rate Calculation based on SiteID	
AIM+ Setup	3
New! Transaction Type Mapping with PAPI	
Title Service Fees	
Settlement or Closing Fee	5
Title Insurance Premium	7
Alternative Discount	8
Endorsement	10
Additional Information	11
Accessing AIM+	11
Training	11
Technical Support	11

AIM+ 9.2 Release Notes

AIM+ 9.2 includes additional functionality, enhancements, and defect corrections in this release with the PAPI integration. This document provides users with a brief explanation of what was fixed, and an introduction to new features and functionality implemented with this release.

Deployment Date: April 8, 2022

What is PAPI?

The AIM+ integration with Pricing API (PAPI) obtains title insurance rates from Pricing APIs and displays them in AIM+. Previously, AIM+ was getting these rates from Financial Access Service. Pricing API is a centralized rating service which provides rates for different Title related services and other integrated services such as Ernst.

Most of Stewart applications are now integrated with **Pricing API**. Any new enhancements in Pricing API will be available for all integrated applications going forward.

For this integration, there are no significant changes in user experience except for the few mentioned in this document. These changes are mostly related to AIM+ Setup and the Closing module of **AIM+**. **PAPI** provides rates for the following to **AIM+**:

- Title Insurance Premium
- Endorsements
- Settlement or Closing Fee
- Title Service Fee as lump sum fee

Note: AIM+ has a separate integration with Ernst for Recording Fees; this integration will not affect those calculations.

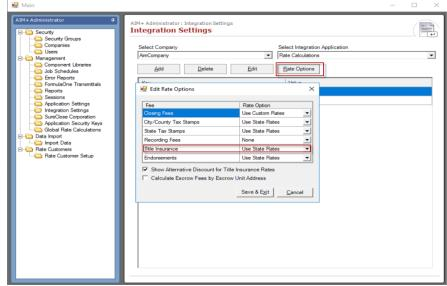
Admin Tool

Custom Rate Calculation based on SiteID

Prerequisites

- 1. From **Admin Tool** go to *Integration settings*. In Integration Settings, select specific *Company in* "Select Company" dropdown and select *Rate Calculation* in "Select Integration Application" dropdown.
 - In order to get Custom rates from PAPI, make sure correct SiteID is provided if not set already.
- 2. Click the **Rate Options** button to show the *Edit Rate Options* pop-up. From there, configure the following settings accordingly:
 - For Premiums, set Title Insurance to Custom Rates
 - For Endorsement, set Endorsements to Custom Rates
 - For Title Service Fees, only the SiteID is required to get the custom lump sum Title Service Fee.
 - For Closing Fees, settings will not make any impact while getting rates from PAPI. Only the SiteID is required
 to get Custom Closing Fees from PAPI.

Note: The above configurations are all currently existing configurations.



3. Hit Calculate button on Closing lines in AIM+ to get rates from PAPI.

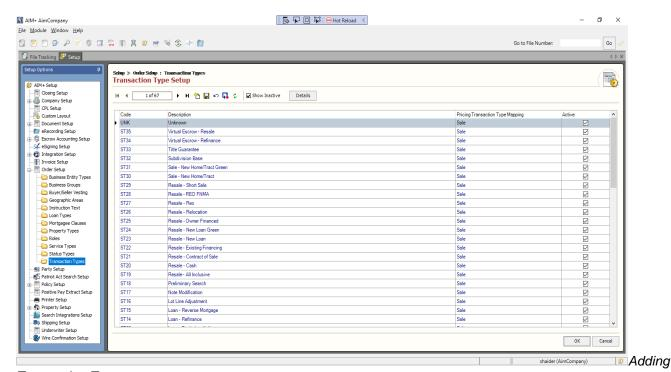
AIM+ Setup

New! Transaction Type Mapping with PAPI

In AIM+ Setup, under Order Setup/Transaction Types, the **AIM+ Transaction Type** can be mapped with the **PAPI** transaction type. A *Pricing Transaction Type Mapping* column will now be added after the *Description* column. This column will display the mapping between *AIM+ Transaction Type* and *PAPI Transaction Type*.

Users can provide this mapping while creating new custom AIM+ Transaction Type by hitting new button from toolbar.

Users can also change this mapping while editing shipped or custom AIM+ Transaction Types by selecting *Transaction Type* from the grid and hitting the "Details" button.



Transaction Type:



Editing Transaction Type:



PAPI Transaction Type Mapping for Company

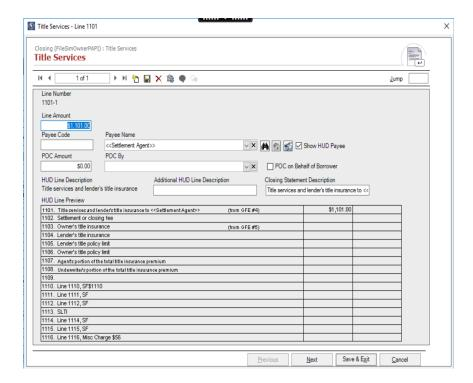
Shipped and custom transaction types will now be mapped for all companies according to business provided mappings through a database script.

If mapping is not provided against specific AIM+ Transaction Types, PAPI Transaction Types will be mapped by default to *Sale*. The user has the option to change this from AIM+ setup as specified above.

Title Service Fees

You can get the lump sum **Title Service Fee** related to pricing rates from **PAPI** for 1101 line against **HUD1-2010** and **HUD1A-2010**.

- 1. Login to Citrix.
- 2. Open the AIM+ File.
- 3. Provide the required data for closing.
- 4. Go to *Closing* and select the **Settlement statement**.
- 5. Open the 1101 line and hit Calculate to get the Title Service Fee lump sum Line Amount from PAPI.



Settlement or Closing Fee

You can get **Closing** or **Settlement** related price rates from **PAPI** for the following closing lines and settlement statements:

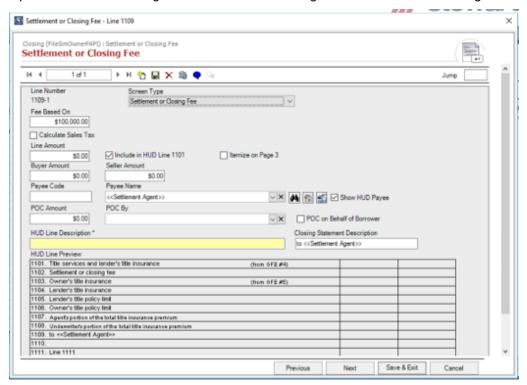
Closing Lines

- 1101
- 1102
- 11012
- 11013
- 1108

Settlement Statements

- Closing Disclosure (CD)
- Closing Statement (CS)
- HUD-1
- HUD-1A
- HUD1-2010
- HUD1-2010A

- 1. Login to Citrix.
- 2. Open the AIM+ File.
- 3. Provide the required data for closing.
- 4. Go to Closing and select the **Settlement statement**.
- 5. Open the relevant closing line and hit Calculate to get the Settlement or Closing Fee Line Amount from PAPI.



Title Insurance Premium

You can also get related **Title Insurance Premium** price rates from **PAPI** for the following closing lines and settlement statements:

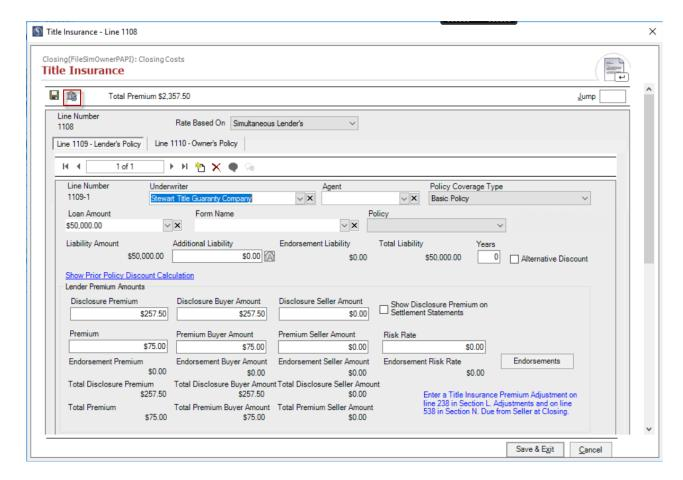
Closing Lines

- 1103
- 1104
- 1109
- 1110

Settlement Statements

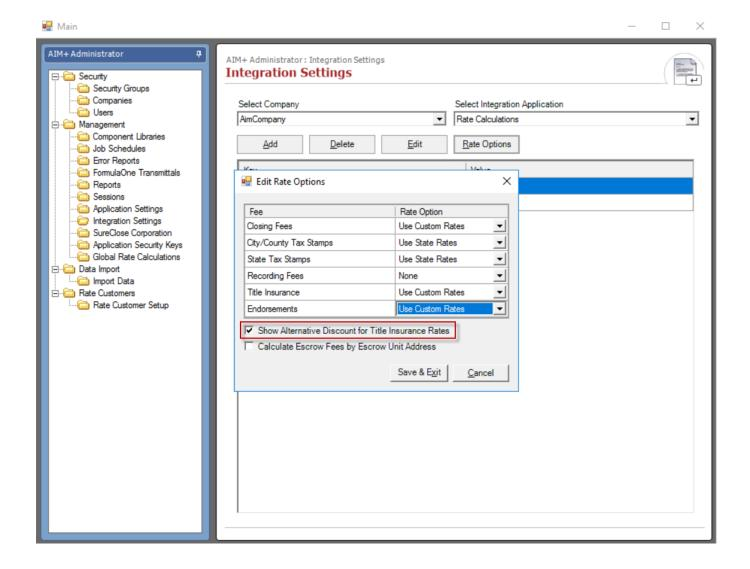
- Closing Disclosure (CD)
- Closing Statement (CS)
- HUD-1
- HUD-1A
- HUD1-2010
- HUD1-2010A

- 1. Login to Citrix.
- 2. Open the AIM+ File.
- 3. Provide the required data for closing.
- 4. Go to *Closing* and select the **Settlement statement**.
- 5. Open relevant closing line and select *Rate Based On.* Hit **Calculate** to get the *Title Insurance Premium* rates from PAPI.



Alternative Discount

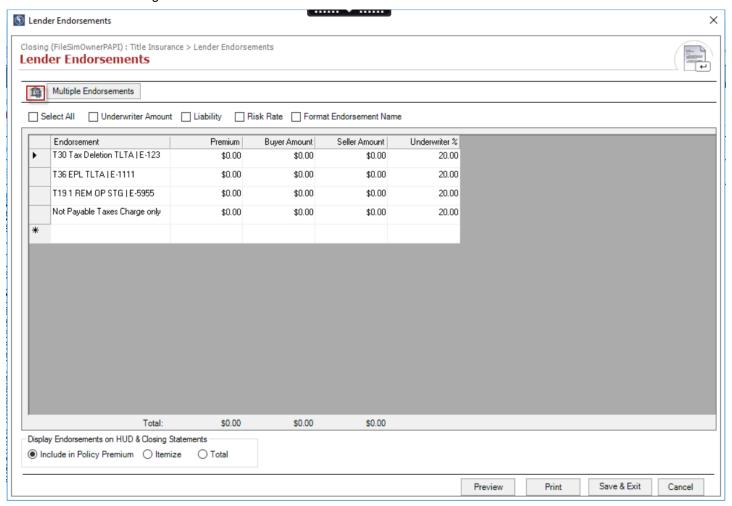
The *Alternative Discount* feature is not available in PAPI and will no longer function in AIM+. Please note that this feature is not in place for many companies and can be turned off by unselected the below highlighted option in Edit Rate Option popup.



Endorsement

You can also get Endorsement price rates from PAPI from the closing lines related to Title Insurance Premium

- 1. Open Title Insurance Premium related closing line, click the **Endorsements** button to open the Endorsements Pop-up.
- 2. Hit Calculate to get the Endorsements rates from PAPI



Additional Information

Accessing AIM+

If you access **AIM+** through the *Citrix* environment, **AIM+** is automatically updated to the latest version when you log in. If you are new to StewartWorkPlace or TitleWorkPlace, contact **Customer Care** at **1.855.330.2800** for assistance.



If you are using AIM+ in a *Citrix* environment, maximize the Citrix screen and the AIM+ screen for best viewing results.

Training

Through the AIM+ Help Contents, you can access an online library of interactive tutorials and quick reference cards by clicking the **Additional Learning Resources** link or navigate to the <u>AIM+ Training Center</u> page.

Technical Support

Need help? Stuck? We're here for you. Should you have any questions, please contact one of the following support teams – representatives are standing by to assist:

- Direct Ops Users: Please contact the Business Support Center at (855) 330-2800 or customercare@stewart.com.
- Agency Users: Please contact the Agency Support Center by phone at (844) 835-1200 or by email at customercare@stewart.com.