

# Stewart Access Release Notes September 21, 2018 Version 2.2.2



# **Table of Contents**

Stewart Access 2.2.2 Release Notes	1
New in This Release	1
Print Attorney Only for CPLs in Portal	2
Print Attorney Only for CPLs in Express	
Defects	
Placeholder for Defect Fixes	6
Additional Information	7
Training	7
Technical Support	7

#### **Stewart Access 2.2.2 Release Notes**

Stewart Access 2.2.2 includes additional functionality, enhancements and fixes. This document provides users with a brief introduction to new features and functionality implemented with this release and any defects that have been corrected.

Deployment Date: September 21, 2018

#### **New in This Release**

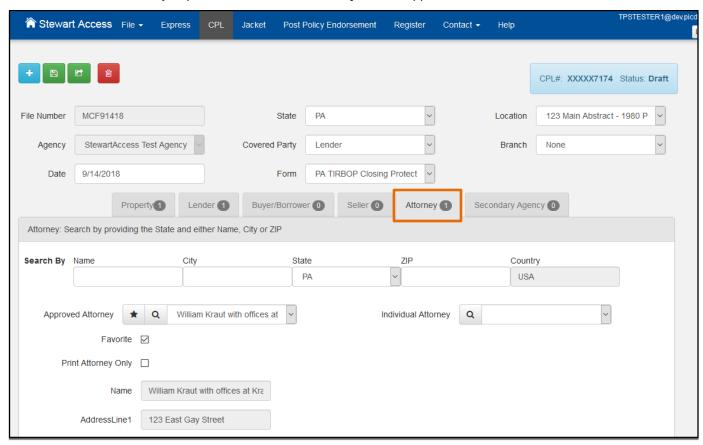
An overview of new features and modifications to Stewart Access 2.2.2 include:

• A new Print Attorney Only checkbox has been added to eligible states for CPL.

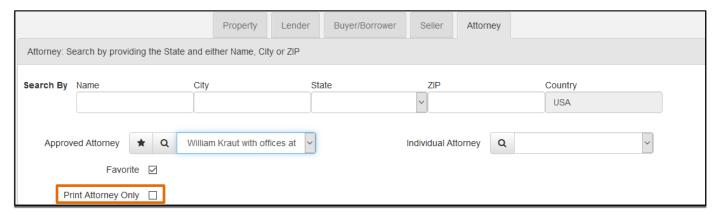
#### **Print Attorney Only for CPLs in Portal**

For states where an Attorney could display on a **CPL**, there is a new designation that allow users the option of printing the attorney on the CPL without printing any other **Issuing Agent** detail.

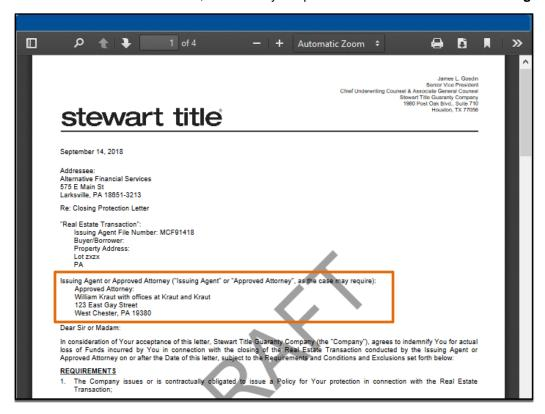
If a state allows an attorney to print on a CPL, the Attorney tab will appear on the CPL in Stewart Access Portal.



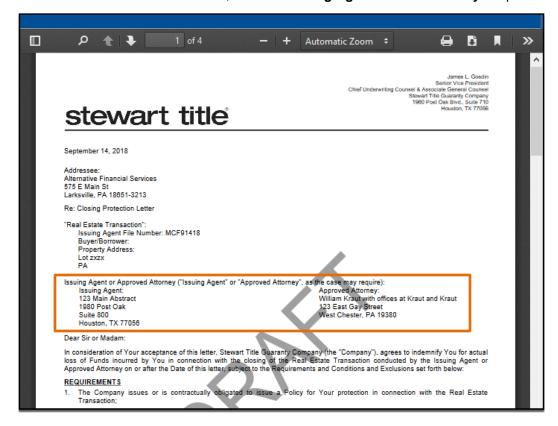
From these eligible states, **Stewart Access Admin** can be set to allow users to print just the attorney on the **CPL**. If this designation is set, a **Print Attorney Only** checkbox will appear on the **Attorney** tab in **CPL**.



If the user selects this checkbox, the attorney will print on the CPL with no other Issuing Agent detail.



If this checkbox remains unselected, both the Issuing Agent and the Attorney will print on the CPL.

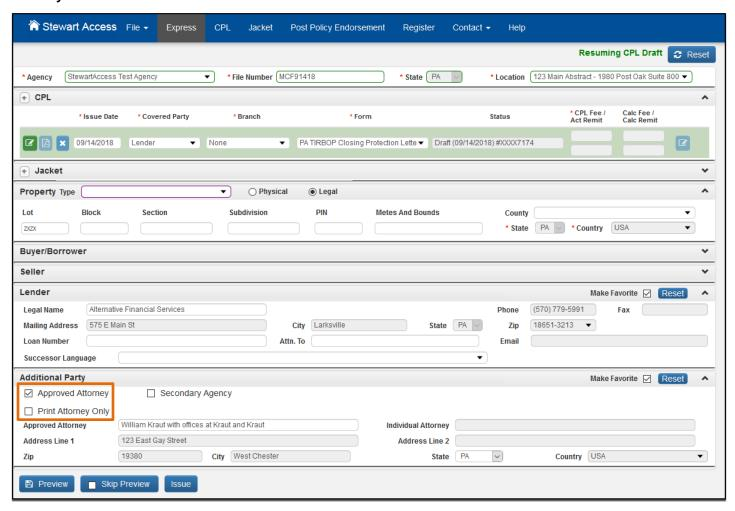


#### **Print Attorney Only for CPLs in Express**

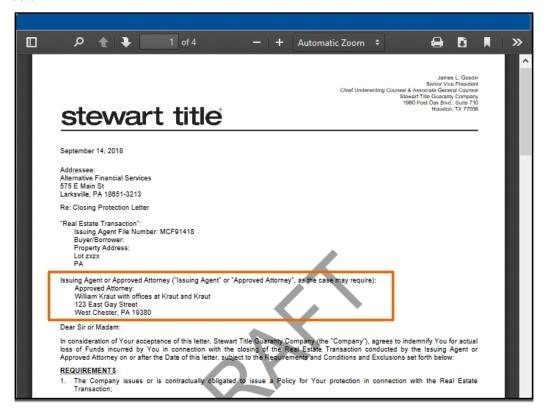
For states where an Attorney could display on a **CPL**, there is a new designation that allow users the option of printing the attorney on the CPL without printing any other **Issuing Agent** detail.

If a state allows an attorney to print on a CPL, the Approved Attorney checkbox will appear in the Additional Party section in *Stewart Access Express*.

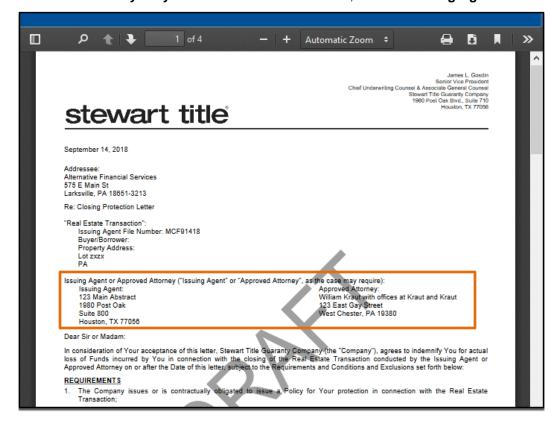
From these eligible states, **Stewart Access Admin** can be set to allow users to print just the attorney on the **CPL**. If this designation is set, a **Print Attorney Only** checkbox will also appear in the **Additional Party** section under the **Approved Attorney** checkbox.



If the user selects the **Print Attorney Only** checkbox, the attorney will print on the **CPL** with no other **Issuing Agent** detail.



If the Print Attorney Only checkbox remains unselected, both the Issuing Agent and the Attorney will print on the CPL.



# **Defects**

**Placeholder for Defect Fixes** 

## **Additional Information**

## **Training**

More information about Stewart Access functionality is available in the Stewart Access Online Help. For additional training and documentation including Quick Reference Cards, please see the <u>Stewart Access Training Center</u>.

### **Technical Support**

For technical support, contact the Stewart Customer Care Center at 1.877.800.3132 or <a href="mailto:CustomerCare@stewart.com">CustomerCare@stewart.com</a>.